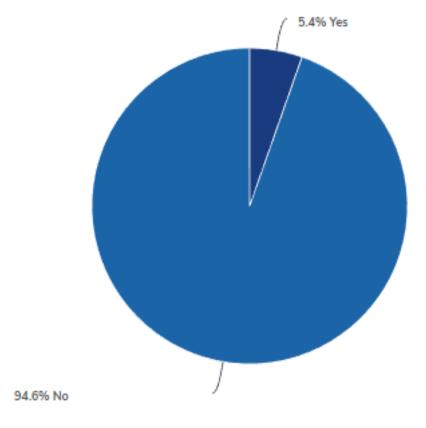
HOUSING
INSECURITY:

the inability to pay rent or utilities, moving frequently, loss of housing or living in an apartment or house above capacity.

17. In the past 12 months, have you ever been homeless?



Value	Percent	Responses
Yes	5.4%	22
No	94.6%	384

Totals: 406



IN THE PAST 12 MONTHS, HAVE YOU SLEPT IN ANY OF THE FOLLOWING PLACES? Responses

	Yes	No	Responses
In a rented or owned house, mobile home, or apartment (alone or with roommates/friends) Count Row %	132 32.9%	269 67.1%	401
In a rented or owned house, mobile home, or apartment with family Count Row %	276 68.3%	128 31.7%	404
Temporarily staying with relative, friend or couch surfing until I find other housing Count Row %	45 11.2%	356 88.8%	401
Temporarily at a hotel or motel without a permanent home to return to (not on vacation or business travel) Count Row %	13 3.3%	387 96.8%	400
In a camper Count Row %	14 3.5%	388 96.5%	402
At a shelter Count Row %	12 3.0%	390 97.0%	402
In transitional housing or independent living program Count Row %	14 3.5%	387 96.5%	401
At a group home such as halfway house or residential program for mental health or substance abuse Count Row %	9 2.3%	391 97.8%	400
At a treatment center (such as detox, hospital, etc.) Count Row %	8 2.0%	392 98.0%	400
Outdoor location such as street, sidewalk, or alley, bus or train stop, campground or woods, park, beach, or riverbed, under a bridge or overpass Count Row %	11 2.8%	389 97.3%	400
In a closed area/space with a roof not meant for human habitation such as abandoned building, car or truck, van, RV, or camper, encampment or tent, or unconverted garage, attic, or basement Count Row %	22 5.5%	376 94.5%	398
			•

IN THE PAST 12 MONTHS, HAVE YOU...?



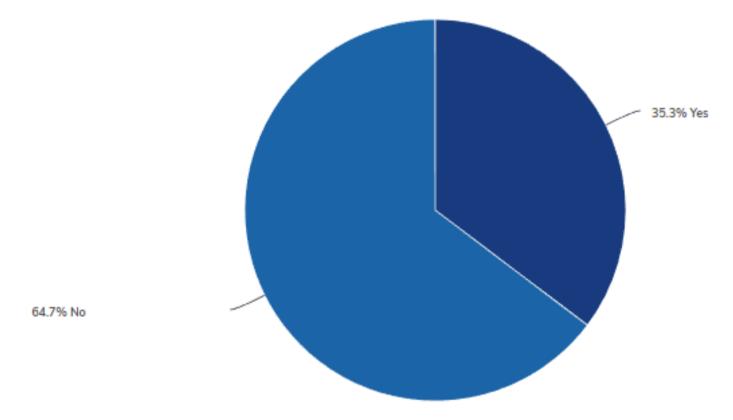
11. In the past 12 months have you...?

Total Responses

	Yes	No	Responses
been unable to pay or underpaid rent or mortgage? Count Row %	116 28.5%	291 71.5%	407
received a summons to appear in housing court? Count Row %	25 6.2%	380 93.8%	405
not paid the full amount of a gas, oil, or electricity bill? Count Row %	124 30.7%	280 69.3%	404
borrowed money from friends or family to help pay bills? Count Row %	172 42.4%	234 57.6%	406
had an account default or go into collections? Count Row %	54 13.4%	350 86.6%	404
moved in with other people, even for a little while, because of financial problems? Count Row %	75 18.6%	328 81.4%	403
lived with others beyond the expected capacity of the house or apartment? Count Row %	88 21.7%	317 78.3%	405
Totals			

IN THE PAST 12 MONTHS, WAS THERE RENT OR MORTGAGE INCREASE THAT MADE IT DIFFICULT TO PAY?

12. In the past 12 months, was there a rent or mortgage increase that made it difficult to pay?



Value	Percent	Re	esponses
Yes	35.3%		143
No	64.7%		262

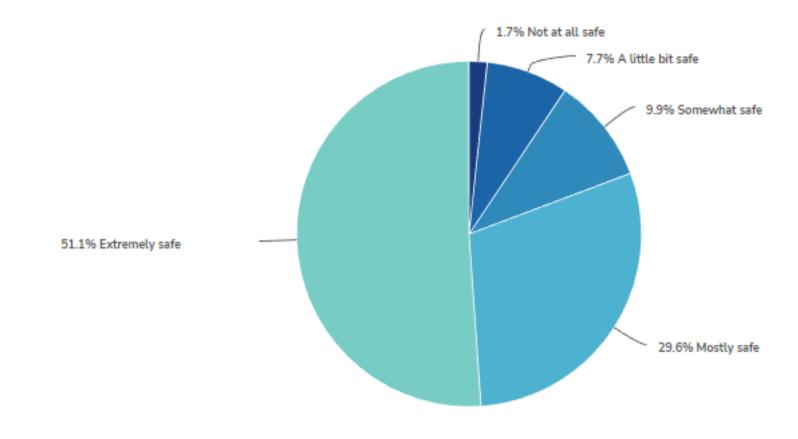
Totals: 405

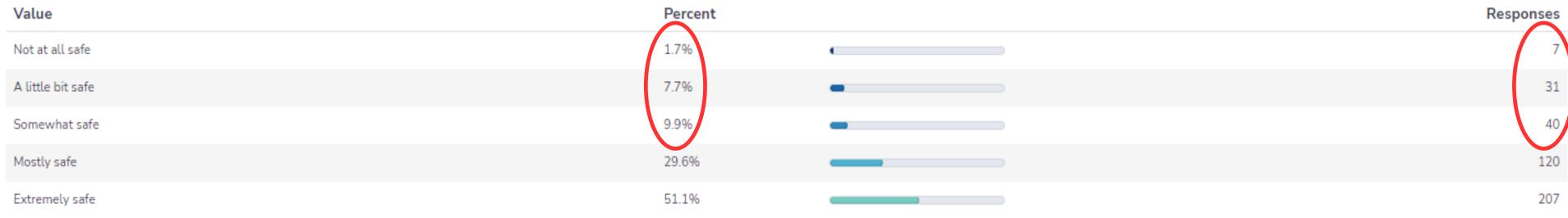


HOW SAFE DO YOU FEEL WHERE YOU CURRENTLY LIVE?



16. How safe do you feel where you currently live?

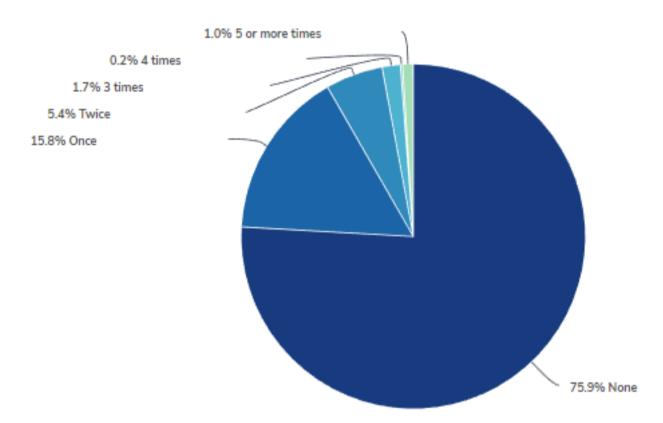




IN THE PAST 12 MONTHS, HOW MANY TIMES HAVE YOU MOVED?



13. In the past 12 months, how many times have you moved?



Value	Percent	Responses
None	75.9%	308
Once	15.8%	64
Twice	5.4%	22
3 times	1.7%	7
4 times	0.2%	1
5 or more times	1.0%	4

Totals: 406



Housing

• Mosaic Student Housing (Marina, CA)

• Emergency Rental Assistance Program (ERAP) via the Hartnell Foundation




Transitional Emergency

Housing

Mosaic Student Housing (Marina, CA)

- 2 Apartments (1 for female & 1 for male students)
 - Each apartment has 2 bedrooms
 - 2 beds per bedroom
 - Up to 4 students per apt.
 - Fully furnished living room, kitchen, tv, & wifi (no extra charge)
 - Walking distance to MST Center
 - Coin-Laundry appliances onsite
 - Free Bike Storage
 - RA onsite (24/7)
 - Alcohol/ Tobacco/ DrugsProhibited
 - Gated & safe facility; (need a fob to enter)

...in progress










Emergency Housing


Student(s) in urgent need:
Sleeping in car, street, staying in an abusive home, do not have a place to stay, etc.

- 3-6 month stay per student (no more than 6mo)
- Connect them to more services
 - Categorical/ Support Programs
 - Career Hub (employment)
 - CalFresh
 - MediCal
 - Shelters--> more transitional/
 Permanent Housing
 - Housing Authority
 - Financial Literacy
 - Healthy Lifestyle
 - Mental Health









Pricing

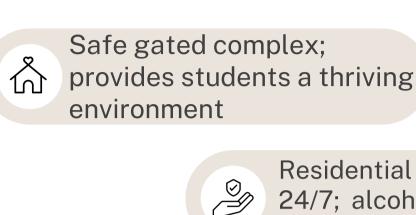
- \$1,125 per student
- \$4,500 per month for (1) Apartment (2 bedroom) that can house up to (4) students
- We can potentially be housing 16+ students per year

Overall:

- Lease (2) rooms (\$9,000)
- 1 Apartment for (4) female students
- 1 Apartment for (4) male students
- (2) Security Deposits ~(\$2,500)
- Cleaning FEE \$400 for 2 Apartments
- Total (estimate)
- $$9000 \times 12 \text{ (months)} = $108,000$
- \$2,500 (refundable, one-time fee)
- \$400 Cleaning Fee
- \$110,900 per year



Pros and Cons: Mosaic Student Housing



Residential Manager on-site 24/7; alcohol/ drugs prohibited



Onsite: laundry, kitchen, living room, bathroom, bike storage, TV, wifi, etc



MST Bus station nearby







Helps homeless students in crisis acquire a decent living location



Connected to Career Hub, categorical programs, financial literacy, Mental Health services, etc



Build a sense of community, shows that Hartnell cares about students' wellbeing



Location- Marina, CA

Too expensive \$4,500

per apartment

